
Eucalypt Grove AUSTRAL

PERSONALISE THROUGH COLOUR





SELECT YOUR HOME & LAND PACKAGE



01

Choose Your Lot

Start by choosing from a range of

different lot types to find the land that

suits you best, from narrow frontage to

corner lots and everything in between.



Choose Your Home

Every lot offers a number of modern home designs so you can find the perfect home to suit your lifestyle. Options range from smaller single storey through to larger double storey homes - the choice is yours.

SELECT YOUR COLOUR SCHEMES & INCLUSIONS



04

Choose External Colour Scheme

Our carefully curated external colour

schemes allow you to choose a look with

complimentary features that achieves

a designer finish.





05 **Choose Internal Colour Scheme**

Select from our thoughtfully developed internal color schemes, each designed to harmonise contemporary features while creating a stylish interior aesthetic.

1

Elevate Your Home

Crafting Your Signa ture Style

Now that you have selected your lot, home and facade, it's time for you to select your external and internal colour schemes.

Choosing the perfectly balanced colour scheme for your home is an important part of infusing your own design preferences to make a beautiful statement both inside and out.

This brochure is designed to help guide you in making your selections from a range of expertly curated internal and external colour choices, offering designer tips to enhance the aesthetic of your home. It also showcases the meticulously chosen inclusions tailored for Eucalypt Grove homes.

You can have every confidence knowing each home is finished with a superior level of inclusions that ensure a premium finish for your own.





03 **Choose Your Facade**


On every home, you can choose from a range of architecturally designed facades, allowing you to find a design sure to make an impression that lasts.





06 **Enjoy Your Inclusions**

Premium inclusions within your home is a given at Eucalypt Grove. Our designers have selected an elevated range of inclusions to finish your home in style - befitting of the beautiful environment in which you will live.



Personalise Through Colours



Your home's colours can uplift your mood and spirit, enhancing your experience from the moment you approach your home. Our carefully selected colour schemes empower you to personalise your space, ensuring every step inside exudes your style.

3

External Colour Selections Step 4

Colour is key to creating exactly the right visual impact for your home from the street, with considerations including the perfect accent colours, how your colour scheme works in harmony with your roof and the exterior textures and overall styling of your facade.



5



External Colours

Single Storey: Bagged Paint Finish/Cladding Dulux Heifer

Double Storey: Cladding Dulux Whisper White B18 (Facade Dependant)



Timber Stained Battens Intergrain Charcoal



Stained Front Door Intergrain Charcoal

Roofing

Colorbond® Roof Monument[®]



Monument®

External Tile Upgrades



Alfresco and Porch Tile Belga Charcoal Textured



The Artison scheme is designed to create a chic point of difference to your home. The contrasting hues of light and dark accentuate the clean lines of the facades, and bring a calming balance to the design.

AVAILABLE FOR ESSENCE, ONYX, REMI, VERVE & ZEN DESIGNS ONLY





A Fascia and Window Frames B Bricks Surfmist[®] PGH Gibson

C Colorbond® Roof Monument[®] (Off White Mortar, Ironed Joint)

D Panel Lift Garage Door Caoba®





Timbagrain Garage Door Caoba®



Double Storey: Bagged Paint Finish Dulux Heifer







External Colours

Dulux Stepney



Double Storey: Cladding Dulux Pipe Clay (Facade Dependant)



Timber Stained Battens Intergrain Rich Chocolate



Intergrain Rich Chocolate

Roofing



Gutter Wallaby®

External Tile Upgrades



Alfresco and Porch Tile Belga Grey Textured



The Heston colour scheme offers a refined, timeless feel with cool greys, earth toned bricks and timber accents combining to evoke a natural Australian feel.

AVAILABLE FOR ESSENCE, ONYX, REMI, VERVE & ZEN DESIGNS ONLY





A Fascia and Window Frames B Bricks Surfmist®

Austral Everyday Engage (Off White Mortar, Ironed Joint) C Colorbond® Roof Wallaby®

D Panel Lift Garage Door Caoba®





Timbagrain Garage Door Caoba®



Double Storey: Bagged Paint Finish Dulux Stepney



Marquis

The well-defined Marquis palette presents a tailored finish to any home. Enhanced by cool and warm greys and accents of timber, this colour scheme brings depth and design finesse to your facade.

AVAILABLE FOR ESSENCE, ONYX, REMI, VERVE & ZEN DESIGNS ONLY





A Fascia and Window Frames B Bricks Woodland Grey®

Austral Everyday Life (Off White Mortar, Ironed Joint)

C Colorbond® Roof Woodland Grey®

D Panel Lift Garage Door Classic Cedar®

External Finishes





Bricks Austral Everyday Life (Off White Mortar, Ironed Joint)

External Colours

Dulux Mud Pack

Single Storey: Bagged Paint Finish/Cladding



Painted Timber Posts & Pergola Dulux Terrible Billy

Timber Stained Battens Intergrain Charcoal



Intergrain Charcoal

Roofing

Colorbond® Roof Woodland Grey®



Woodland Grey®

External Tile Upgrades



Alfresco and Porch Tile Belga Charcoal Textured



Timbagrain Garage Door Classic Cedar®

Double Storey: Bagged Paint Finish Dulux Mud Pack









Bricks PGH Desert Sinai (Off White Mortar, Ironed Joint)

External Colours



Single Storey: Bagged Paint Finish/Cladding Dulux Namadji



Painted Timber Posts **Dulux Paving Stone**

Timber Stained Battens Intergrain Rich Chocolate



Intergrain Rich Chocolate

Roofing



Gutter Woodland Grey®

External Tile Upgrades



Alfresco and Porch Tile Belga Charcoal Textured



AVAILABLE FOR ESSENCE, ONYX, REMI, VERVE & ZEN DESIGNS ONLY



A Fascia and Window Frames B Bricks Woodland Grey®

PGH Desert Sinai (Off White Mortar, Ironed Joint) C Colorbond® Roof Woodland Grey®

D Panel Lift Garage Door Caoba®



Timbagrain Garage Door Caoba®



Double Storey: Bagged Paint Finish Dulux Namadji





External Colours

Single Storey: Bagged Paint Finish/Cladding Dulux Grey Pebble Half

Double Storey: Cladding Dulux Grey Pebble Half

Painted Timber Posts & Pergola Dulux Calf Skin



Stained Front Door

Intergrain Rich Chocolate

Roofing

Colorbond® Roof Dune®



External Tile Upgrades



Alfresco and Porch Tile Belga Taupe Textured



Seneca's clean colour scheme combines earthy natural tones with deeper accents, delivering a light and fresh finish for your home. The subtle warmth of the bricks and timber doors enhances each tone, creating an inviting ambience.

AVAILABLE FOR ESSENCE, ONYX, REMI, VERVE & ZEN DESIGNS ONLY





A Fascia and Window Frames B Bricks Surfmist[®]

PGH Desert Sinai (Off White Mortar, Ironed Joint) C Colorbond® Roof Dune®

D Panel Lift Garage Door Classic Cedar®





Timbagrain Garage Door Classic Cedar®

Double Storey: Bagged Paint Finish Dulux Calf Skin







External Colours





Dulux Terrace White

Stained Front Door Intergrain Driftwood



Driveway Charcoal

Roofing

Colorbond® Roof Shale Grey®

Gutter Shale Grey®

External Tiles



Alfresco and Porch Tile Capstone Light Grey

Cool Light

The contemporary mix of materials and tones within the Grey Light colour scheme presents a cool, modern appeal. Complimented with lighter timber tones, this palette creates a sense of openness and space.

AVAILABLE FOR BELVIEW & LEONA DESIGNS ONLY



A Fascia and Window Frames B Bricks Surfmist® PGH Lightning

D Panel Lift Garage Door Weathered Teak

Shale Grey®





Timbagrain Garage Door Weathered Teak



Deck Fascia Dulux Milton Moon



External Colours



Stained Front Door Intergrain Ebony

Driveway Charcoal

Roofing



Gutter Monument[®]

External Tiles



Alfresco and Porch Tile Capstone Dark Grey

Cool Dark

The rich deep hues of the Grey Dark colour palette combine to create a bold statement for your home. Enhanced by lighter features, colours and cool, dark timber accents, this palette adds drama and sophistication to your design.

AVAILABLE FOR BELVIEW & LEONA DESIGNS ONLY



A Fascia and Window Frames B Bricks Monument[®]

PGH Thunder

C Colorbond® Roof Monument[®]

D Panel Lift Garage Door Grey Oak





Timbagrain Garage Door Grey Oak



Deck Fascia Dulux Winter Fog





External Colours





Stained Front Door Intergrain Driftwood

Dulux Feather Soft



Driveway Charcoal

Roofing



External Tiles



Alfresco and Porch Tile Capstone Light Grey

Warm Light

The soft neutral tones of the Brown Light palette seamlessly blend to create a fresh and inviting ambience. The complimentary colours of the bricks and timber doors add warmth, creating a natural and serene appeal to the design.

AVAILABLE FOR BELVIEW & LEONA DESIGNS ONLY



A Fascia and Window Frames B Bricks PGH Stone Surfmist®

C Colorbond® Roof Surfmist®

D Panel Lift Garage Door Ashwood





Timbagrain Garage Door Ashwood




Deck Fascia Dulux Feather Soft



External Colours





Driveway Charcoal

Roofing



Gutter Monument[®]

External Tiles



Alfresco and Porch Tile Capstone Dark Grey

Warm Dark

The warm earthy hues in the Brown Dark colour scheme create an alluring appeal and evoke a connection to nature. Blending darker materials, timber for added depth and combined with lighter features, this palette presents a grounded tone and commanding presence.

AVAILABLE FOR BELVIEW & LEONA DESIGNS ONLY



A Fascia and Window Frames B Bricks Monument[®]

PGH Thunder

C Colorbond® Roof Monument[®]

D Panel Lift Garage Door Walnut





Timbagrain Garage Door Walnut



Deck Fascia Dulux Beige Chiffon



Internal Colour Selections Step 5


The mood and aesthetic appeal of your home relies heavily on your choice of a carefully crafted interior colour scheme. The following interior colour schemes give you inspired choices to add beauty and flair with the promise of a designer finish for your new home.



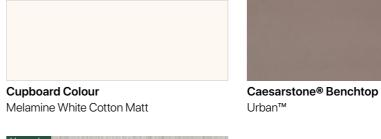
Akoya

This scheme comprises of a light-toned palette that brings softness into the space and lends itself to warm, natural finishes and timber. The fresh kitchen is softened with a neutral Urban benchtop and compliments Scandinavian or Coastal looks.

AVAILABLE FOR ESSENCE, ONYX, REMI, VERVE, AND ZEN DESIGNS ONLY



Kitchen & Bathrooms





Overhead Cupboards Ravine Drifted Oak

Flooring & Tiling



Main Floor and Wet Area Tiles Belga Charcoal (Main floor - 450 x 450)* (Wet area - 300 x 300)*



Carpet Park Regis Simpson 43/8793*



Laminate Flooring to Entry, Hallway, Kitchen, Dining, Living and Family Oakleaf Chalker's Ridge



Premium Carpet Green Bay Tide (VC4555)*

Upgrade

Walls & Window Finishes



Feature Wall Colour Dulux Mud Pack P14B4

*Region dependant.



Kitchen & Laundry Tiled Splashback

Voyage Gloss White (1270984)

Wet Area Wall Tiles Sphere White Gloss (1221637)*



Premium Porcelain Floor Tiles Belga Charcoal 600 x 600*




Aura is a fresh, crisp, classic white scheme. The monochromatic palette allows the space to be explored and personalised with layers of soft furnishings and accessories.

AVAILABLE FOR ESSENCE, ONYX, REMI, VERVE, AND ZEN DESIGNS ONLY



AUSTRAL

Kitchen & Bathrooms





Overhead Cupboards Ravine Natural Oak

Flooring & Tiling



Main Floor and Wet Area Tiles Belga Ivory (Main floor - 450 x 450)* (Wet area - 300 x 300)*

Carpet

Park Regis Bignell 40/8793



Laminate Flooring to Entry, Hallway, Kitchen, Dining, Living and Family Oakleaf Maritime Oak



Premium Carpet Green Bay Bright (VC4529)*

Walls & Window Finishes



Feature Wall Colour Dulux Harold P15B7



Kitchen & Laundry Tiled Splashback

Voyage Gloss White (1270984)



Wet Area Wall Tiles Sphere White Gloss (1221637)*

Upgrade


Premium Porcelain Floor Tiles Belga Ivory 600 x 600*



Echo

The Echo scheme comprises of light wood grain cabinetry, which contrasts against the dark benchtop. The mixture of these materials creates form and space and allows the area to achieve an edgy, industrial feel.

AVAILABLE FOR ESSENCE, ONYX, REMI, VERVE, AND ZEN DESIGNS ONLY




Kitchen & Bathrooms

Melamine Riga Salt Finegrain



Caesarstone® Benchtop Oyster™



Overhead Cupboards Ravine Char Oak

Flooring & Tiling



Main Floor and Wet Area Tiles Belga Charcoal (Main floor - 450 x 450)* (Wet area - 300 x 300)*



Carpet Park Regis Bartlett 54/8793*



Laminate Flooring to Entry, Hallway, Kitchen, Dining, Living and Family Oakleaf Nordic Oak



Premium Carpet Green Bay Gulf (VC4520)*

Walls & Window Finishes



Feature Wall Colour Dulux Mavora PN1A7

Upgrade





Kitchen & Laundry Tiled Splashback Voyage Gloss Dark Grey






Premium Porcelain Floor Tiles Belga Charcoal 600 x 600*



Kitchen & Bathrooms



Caesarstone® Benchtop Ocean Foam™



Overhead Cupboards Ravine Char Oak

Flooring & Tiling



Main Floor and Wet Area Tiles Belga Taupe (Main floor - 450 x 450)* (Wet area - 300 x 300)*



Carpet Park Regis Bartlett 54/8793*



Laminate Flooring to Entry, Hallway, Kitchen, Dining, Living and Family Oakleaf Paperbark



Premium Carpet Green Bay Gulf (VC4520)*

Walls & Window Finishes



Feature Wall Colour Dulux Boycott P15A7

Upgrade







Kitchen & Laundry Tiled Splashback Voyage Gloss Pumice



Wet Area Wall Tiles Sphere White Gloss (1221637)*



Premium Porcelain Floor Tiles Belga Taupe 600 x 600*



Pure

Kitchen & Bathrooms



Cupboard Colour Melamine Cavia Lini Matt

Caesarstone® Benchtop Ice Snow™



Overhead Cupboards Ravine Tessuto Milan

Flooring & Tiling



Belga Grey (Main floor - 450 x 450)*

Carpet Park Regis Bartlett 54/8793*



Premium Carpet Green Bay Crust (VC4552)*

Walls & Window Finishes

Kitchen, Dining, Living and Family

Oakleaf Nordic Oak



Feature Wall Colour Dulux Namadji PN2E9

Upgrade

Pure is a contemporary architectural palette that creates mood and interest. The dark grain cabinetry with the ice snow benchtop is designed to work cohesively with the greys to achieve a tonal gradient. AVAILABLE FOR ESSENCE, ONYX, REMI, VERVE, AND ZEN DESIGNS ONLY





Kitchen & Laundry Tiled Splashback Voyage White Gloss (1270984)*





Wet Area Wall Tiles Sphere White Gloss (1221637)*



Premium Porcelain Floor Tiles Belga Grey 600 x 600*



Natural White

Choosing a lighter colour palette creates its own sense of freedom and refined beauty to living spaces, with sophisticated gradients of soft browns and taupes accented by whites and darker tones to make a statement that is premium and contemporary.

AVAILABLE FOR BELVIEW & LEONA DESIGNS ONLY

Kitchen & Bathrooms






Blossom White - Woodmatt

Flooring & Tiling



Carpet Feathertop Wet Area Floor Tiles Capstone Beige




Wet Area Wall Tiles Urban Matt White

Walls & Window Finishes



Skirting & Architraves Dulux White on White






Kitchen & Laundry Tiled Splashback Silt Grey Gloss





Hybrid Flooring Aspen Oak



Kitchen & Bathrooms

Cupboard Colour Empire Oak - Woodmatt

Caesarstone® Benchtop Snow




Overhead Cupboards Empire Oak - Woodmatt

Flooring & Tiling





Wet Area Floor Tiles Capstone Light Grey



Wet Area Wall Tiles Urban White Matt

Riverina

Walls & Window Finishes



Skirting & Architraves Dulux White on White



Investing in a darker colour choice can add a welcome sense of mood and warmth to a home where the darker tones are layered to create depth, complexity and character, with stone textures and tiles for elegance and a touch of exclusivity.

AVAILABLE FOR BELVIEW & LEONA DESIGNS ONLY






Kitchen & Laundry Tiled Splashback Urban White Matt



Hybrid Flooring Verona Oak



Selecting Your Colours

Tipe on How to Select the Right Colour for You

01

Start with the interiors

We live most of our lives within our homes, so it's important to select colours that you love inside. Think about the colours that resonate best with you and that you've loved over time - chances are you'll continue to love these in the future too.

Don't be afraid to explore

02

A number of our internal colour schemes mix both light with some contrasting darker elements that add contrast and excitement to a room. A mixed colour palette can work well when complimented with a combination of light and dark furniture brought to life with accents of colours.

03

Let the colour guide you

If you love bringing colour into your home through furniture then think about how these work against different background colours. Colourful furniture will pop beautifully against both darker and lighter schemes whilst neutral furniture will work best with lighter schemes creating a cool coastal or earthy vibe.



04

Match externals with your internal scheme

If you're going for a lighter brighter natural tone then lighter external colours will carry a cohesive aesthetic throughout your home, whilst pairing a darker external colour palette with a lighter internal scheme can add a sense of surprise and delight.



Enjoy Your Inclusions



Our thoughtful and carefully selected inclusions have been designed to enhance your living experience and bring comfort and joy to every moment.

Inclusions

Each home comes with an extensive range of premium inclusions designed to inspire and enhance your home. Below showcases a number of luxury inclusions that come as standard within each, highlighting the stylish nature and elevated appeal of living within Eucalypt Grove.

Simply ask your Sales Consultant for your selected home's Inclusion Specification List for more information on all the beautiful features, fixtures and fittings.





FEATURED INCLUSIONS


EXTERNAL

A Driveway	Concrete Driveway & Path
B Roof	Colorbond [®] roof
C Garage Door	Timber Look garage door

KITCHEN APPLIANCES

D Oven, Cooktop, Rangehood, Dishwasher, Microwave

Premium European Kitchen Appliances, inc: 900mm Oven, Cooktop & Rangehood Microwave w/ trim kit Freestanding Dishwasher



CEILING E Ceiling

Heights	2600H ceilings throughout
	ground floor
	ground floor

AIR CONDITIONING & SOLAR

F Air Conditioning	Premium Ducted Air Conditioning
Solar	3.52kW Solar System

BENCHTOPS

G Kitchen & Bathroom

20mm stone benchtops

FLOOR & WALL COVERINGS

& Porch Flooring

H Internal Flooring, Wet Area Premium floor & wall coverings Floor & Wall Tiling, Alfresco throughout, including porch & alfresco





1300 223 345

rawsonhomes.com.au

Photographs, artist impressions, and other pictures shown in this flyer/booklet are for illustrative purposes only and may show fixtures, fittings or finishes which are outside our inclusion packages, or which are not supplied by Rawson, or which are only available in some Rawson designs, or when selected as inclusions above the specific inclusion package for a particular design. This may include landscaping and outdoor items, render, floor coverings, doors, furniture, kitchen, bathroom and light fittings, and decorative items, which may be shown as examples only. The information made available on stock prices in our flyers/booklets may not reflect the current or 'real time' price of the stock or its availability.

Builders License No. NSW 33493C. ACT 19936252B. ABN 67 053 733 841. ACN 053 733 841 Thrive License No. 301349C. ABN 99 613 679 333